
SOCIAL JUSTICE HS

MY VOICE, MY SCHOOL Parent/Guardian Survey 2018 Report

HOW TO READ THIS REPORT



RESPONSE RATE

My School's Response Rate

- Results not reported for schools with a response rate less than 30%.
- · Response rate estimated by dividing the school's April 2016 enrollment by total number of children parents report having at the school.

SCHOOL RECOMMENDATION

How likely are parents to recommend this school, on a scale of 1 to 10?

My School's Average Score

8.5

32%

SCHOOL COMMUNITY

My School's Score	52	NEUTRAL
-------------------	----	---------

How much do you agree with the following statements about your child's school?



The support staff (custodians, clerks, cafeteria staff, security) seem to care about the students The school invites me to meetings and special school events

I know what the important issues are in the school


I have opportunities to participate in making decisions that affect the whole school community

40 34 **13 11** %

PARENT-TEACHER PARTNERSHIP

My School's Score	78	STRONG
-------------------	----	--------

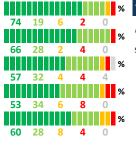
How much do you agree with the following statements about your child's



The teacher(s) let me know what they are working

The teacher(s) contacts me personally to discuss my child (strengths, weaknesses, etc.)

The teacher(s) provides suggestions for how to support my child in school



MEASURE SCORES

• Scores are calculated by aggregating the response items in that measure, giving more weight to those reponse items that are harder to agree with.

• Because schools are compared to other schools in the district, performance may be labeled "weak" despite having a majority of positive responses to individual items.

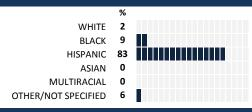
SCORE SCALE

80-100 VERY STRONG STRONG

NEUTRAL 20-39 WEAK

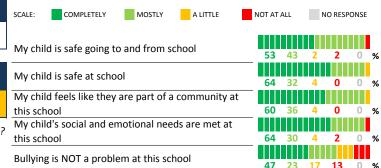
0-19 VERY WEAK

SURVEYED PARENT RACE



SCHOOL SAFETY

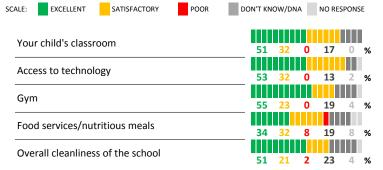
How much do you agree with the following statements about your child's school?



QUALITY OF FACILITIES

My School's Score	70	STRONG
-------------------	----	--------

How would you rate the quality of the following facilities at your school?



ADDITIONAL ITEMS

How much do you agree with the following statements?										
SCALE:	COMPLETELY	MOSTLY	A LITTLE	N	OT AT	ALL	N	O RESF	ONSE	
The school's policies and programs reflect the										
diversity of the families in the community				45	40	15	0	0	%	
Students and parents are treated fairly regardless			SS			ш				
of social or cultural background		53	42	4	0	2	%			
There are many different ways I can be involved										
with t	he school				49	38	8	2	4	%

